

The electronic anti-scale system

The green alternative to water softeners





German Technology

Absolutely Magnetism-Free

No Salt No Chemicals No Maintenance



Quality – Made in Germany

Physical water treatment with Christiani Wassertechnik GmbH

Christiani Wassertechnik GmbH (CWT) was established in 1948. Today, it is one of the oldest manufacturers of physical water treatment in the world. The family-run business is headquartered in Berlin, Germany. CWT has more than 40 years of experience in the development and production of anti-scale systems and its products are available in over 70 countries world-wide.

Vulcan offers an eco-friendly technology that comes with an outstanding quality commitment and a ten-year warranty. It solves problems with hard water in residential, commercial and industrial applications.

Quality - Made in Germany



Over 40 years of experience in physical water treatment





Table of Contents

Vulcan – Prevents Scale and Rust
Vulcan – prevents scale and rust2
The scale and rust problem4
The 3 Vulcan effects6
Desidential Line
Residential Line
Vulcan 3000 / Vulcan 5000
Application areas and technical data8
Benefits9
Commercial Line
Vulcan S10 / S25 / S50 / S100
Application areas and technical data 10
Benefits
Industrial Line
Vulcan S150 / S250 / S350 / S500 / X-Pro 1 / X-Pro 2
Application areas and technical data
Renefits 13

References	14
Installation Instructions	
FAQs – Frequently asked questions	18
Installation notes and examples	19
Installation instructions – Residential Line	20
Installation instructions – Commercial and Industrial Line	21
Installation instructions – X-Pro Line	22
Client list	23
Models and sizes	24



Vulcan – Prevents Scale and Rust

The eco-friendly alternative to water softeners

Vulcan provides an eco-friendly water treatment system which protects your water pipes and equipment prevents scale and rust. The method is based on the Vulcan-Impulse-Technology and treats your water without applying any chemicals or salt.

Special electronic impulses change the crystallization process of the calcium in hard water, causing the particles to lose their ability to stick to surfaces.

- ✓ Important minerals remain in the water
- Maximum working life of machinery and equipment
- Reduction of scale deposits in the whole piping system
- ✓ 10-year warranty
- √ Made in Germany



Model sizes from ½" up to 40" pipe diameter

Vulcan is a customized solution for your individual needs. The various product lines of Vulcan solve problems in residential use, commercial applications and in industrial settings.



Benefits

Vulcan solves scale and rust problems

- Eco-friendly solution against scale problems
- No use of salt or chemicals
- Suitable for pipe diameters from ½" up to 40"
- Fully cast in acrylic for optimal quality endurance
- Maintenance-free

- Do-It-Yourself installation no need to cut the pipes
- Works on every pipe material iron, copper, stainless steel, galvanized iron, plastic, PVC, PE-x, compound pipes, etc.

CWT Quality – Made in Germany

- Manufactured by a 3rd generation family business
- Over 40 years of experience in physical water treatment
- International 10-year product warranty
- Available in over 70 countries
- Tested by independent institutes
- cULus, TÜV Nord and CE certified
















The scale and rust problem

The water we use in our private houses as well as in commercial and industrial facilities contains dissolved scale consisting of calcium and magnesium.

When exposed to a temperature increase or change of pressure, the calcium crystallizes and builds incrustations. These hard scale deposits appear often in places where water is heated, swirls around or leaves the pipes.



Pipe with scale deposits

The longer you wait to take action against these problems, the more damages and costly repairs will arise. Soon you will have to replace the whole piping system and buy new equipment.



Tube heat exchanger



Washing machine heating element

Scale deposits on the inside of pipes, on heating elements or on expensive machinery create many problems.



Water feeder with biofilm

Scale-related problems

- Loss of energy due to a longer heating process
- High costs of repairs and maintenance on machines and equipment
- Loss of water pressure due to decreased pipe diameters
- High cleaning costs and need for aggressive cleaning agents
- Decrease in overall industrial productivity



Heating element

The Vulcan Treatment Effects – Before and After



Grill plate in a professional kitchen



Swimming pool water line




Cooling tower grid



Pool chlorinator



Toilet bowl



Grease trap




Greenhouse plants



Piping system



Heating element



Shower head



Ball float valve



Shell and tube heat exchanger

The 3 Vulcan Effects

1. Vulcan prevents scaling in pipes and appliances

Without the Vulcan water treatment, scale particles in the water form sticky crystals that then build solid deposits. The Vulcan-Impulse-Technology modifies the crystallization of calcium and magnesium using the natural process of electrophoresis. The crystals become smoother and rod-shaped and can no longer attach to each other. The more rod-shaped crystals that are created, the stronger the positive effect of scale-prevention. Scale is now washed away in the water as a fine powder.

1st Vulcan effect

Vulcan modifies the structure of the calcium crystals



2. Vulcan gently sanitizes the piping system

The Vulcan water treatment changes the balance between the scaling process and natural resolving process. Mono-crystals can no longer form deposits, therefore the scale build-up process is reduced. The natural scale resolving process now needs only to deal with existing deposits and can effectively combat them. Thus scale is removed faster than it forms. The natural surplus of carbonic acid dissolves the scale from the scale. Gradually and carefully, the deposits in the pipes are cleaned out.



Vulcan reduces scale deposits in the piping system

2nd Vulcan effect



without Vulcan

with Vulcan

3. Vulcan protects against rust damage and perforation

Copper and/or iron oxidation occurs in all metal pipes through contact with hard water. These oxides seriously affect the pipe surfaces and often lead to corrosion.

The Vulcan-Impulse-Technology generates an electrophoresis-effect which produces a protective metal-carbonate layer. According to the material of the pipe, this layer consists of copper carbonate, iron carbonate or zinc carbonate and settles on all shiny metal surfaces. It protects the pipe from harmful substances which could lead to corrosion.

3rd Vulcan effect

Vulcan produces a protective metalcarbonate layer





Residential Line

The Vulcan Residential Line units have been designed to protect the piping system in private houses and small equipment, such as coffee machines and dishwashers. These units can easily be installed within a few minutes.

Houses and buildings

The piping system, water heaters, washing machines and other appliances are protected.

Pools & Jacuzzis

Vulcan protects the equipment and pipes against harmful deposits. You can cut down on chlorine use and many other additives.



Water heaters and heat exchangers

Vulcan controls scale build-up in water heaters in your home and reduces their maintenance.

Solar water heater

Vulcan reduces scale build-up in collectors, it protects hot water tanks and vacuum tubes, and keeps the system from over-heating.



Vulcan 3000



Max. pipe diameter: 1½" (~ 38 mm) Max. capacity: 3000 l/h (13 gpm)

Vulcan 5000



Max. pipe diameter: 2" (~ 50 mm) 8000 l/h (35 gpm) Max. capacity:

Application areas

- Houses and apartments
- Drinking water
- Bungalows
- Swimming pools & jacuzzis
- Garden irrigation systems
 Garden irrigation systems
- Garden sprinklers
- And many more

Benefits







- Reduction of scale deposits throughout the whole piping system
- ✓ Eco-friendly system without chemicals or salt
- √ Faster cleaning of kitchen and bathroom

- ✓ Important minerals remain in the water
- √ Gardening systems and sprinklers stay clean and last longer
- Considerable savings on washing and cleaning agents

- Less time and effort spent on repairs and maintenance at your home, e.g. water heaters, washing machines, etc.
- √ Swimming pool operations are improved



Commercial Line

The Commercial Line units treat pipe diameters up to 6" and have been designed to perfectly meet the requirements of small and large commercial facilities. These programmable units allow for individual adjustment according to the materials and diameters of the pipes.

Application areas

Buildings and housing

Condominiums & large buildings

Educational institutions

Public swimming pools

Golf & tennis clubs

Fitness clubs

Medical

Hospitals

Nursing homes

Residences

And many more



Agriculture

Plants

Livestock

Irrigation systems

Machinery

And many more

Hospitality

Hotels and resorts

Restaurants and cafés

Cruise ships, maritime

And many more



Vulcan S10



Max. pipe diameter: 3'' (\sim 76 mm) Max. capacity: $15 \text{ m}^3/\text{h}$ (65 gpm)

Vulcan S25



Max. pipe diameter: $4" (\sim 100 \text{ mm})$ Max. capacity: $30 \text{ m}^3/\text{h} (130 \text{ gpm})$

Vulcan S50



 $\begin{array}{ll} \mbox{Max. pipe diameter:} & \mbox{5" (\sim 125 mm)} \\ \mbox{Max. capacity:} & \mbox{70 m}^{3} \mbox{/h (300 gpm)} \end{array}$

Vulcan S100



Max. pipe diameter:
Max. capacity:

6" (~ 150 mm) 120 m³/h (530 gpm)

Benefits







 Maximum working life of commercial machinery and equipment

cleaning

- √ Less time and effort spent on
- ✓ Improved performance of restaurant and kitchen equipment

- Reduction of maintenance on irrigation systems and water tapping
- ✓ Food and beverages keep their natural taste
- \checkmark Easier grease trap handling

- More reliable water supply within sanitary facilities
- ✓ Savings due to more efficient use of energy for heating water

Industrial Line

The Industrial Vulcan units treat pipe diameters up to 40" and have been designed to provide solutions for all kinds of applications in light and heavy industries. The customized adjustment to pipe diameters and pipe materials is based on 10 different system-integrated programs.

Application areas

Hospitals Cooling towers

Aluminium industry Heat exchangers

Chemical manufacturing Food production

Lumber industry Maritime and cargo industry

Car industry Textile industry

Rubber production Refineries

Injection molding Waste water treatment

Printing industry And many more

Vulcan installed in a food factory



Sausage production







Vulcan S150

Max. pipe diameter: 8'' (~ 200 mm) Max. capacity: $180 \text{ m}^3/\text{h}$ (790 gpm)

Vulcan S250

Max. pipe diameter: 10" (\sim 250 mm) Max. capacity: 350 m³/h (1540 gpm)

Vulcan S350

Max. pipe diameter: 14" (\sim 350 mm) Max. capacity: 500 m³/h (2200 gpm)

Vulcan S500

Max. pipe diameter: 20" (\sim 500 mm) Max. capacity: 800 m³/h (3520 gpm)

Vulcan X-Pro 1

Max. pipe diameter: 30" (~ 750 mm)

Vulcan X-Pro 2

Max. pipe diameter: 40" (~ 1000 mm)

Benefits







- ✓ Productivity increase due to the reduction of scale incrustations
- √ Fast amortization of acquisition costs
- ✓ Maximum working life of expensive production equipment

- ✓ Less time and effort spent on cleaning cooling towers
- Inexpensive installation without interruption of the production process
- √ More reliable water supply

- ✓ Spend less on machinery maintenance
- √ Reduces chemical use in many areas
- ✓ Extended cleaning intervals

√ More efficient use of energy costs



CWT – Christiani Wassertechnik GmbH Mr. Rolf Christiani Köpenicker Str. 154 10997 Berlin Germany



We have been using Vulcan water treatment equipment in our ice hockey hall Hartwall Arena since 2003.

We are using many sizes of several heating/cooling equipment in our water system:

- Vulcan 5000
- Vulcan S25
- Vulcan S100

We have realibility with these systems and have been most satisfied in using them.

Vulcan is a high-quality and great solution to different kind of premise.

Sincerly,







References

These are some reference examples. You find more references at: www.cwt-vulcan.com

Philipp Best Plumbing All your Commercial & Industrial Plumbing Needs

CWT — Physical water treatment system

I've been in the plumbing industry for 32 years and currently have five staff working The peen in the pruning industry for 32 years and currency have five stain working for me at Phillip Best Plumbing. Since becoming available, we've purchased a number of CWT water systems to stop calcium deposits building up in a range of different or Lwr i water systems to stop carcium deposits ounding up in a range or difference piping systems. These deposits create many unwanted effects such as clogged piping systems. These deposits create many unwanted enerts such as cougaed pipes and irreversible damage to pipes and other plumbing parts. I found the CWT pipes and in eversione damage to pipes and other profittioning parts, a round the CW I Water treatments to be very effective in high temperature heating systems such as water treatments to be very enective in high temperature heating systems such as commercial combustion ovens in restaurants and even in a high temperature heating system at a local abattoir.

There are also huge time savings associated with CWT water systems. Installation time are also fluge time savings associated with CVV I water systems. Installing is cut by at least 90% when compared to similar units. The units, which time is cut by at least 30.70 when compared to similar units. The units, which allow scale particles to be washed away, are not only proving to be successful in commercial and industrial applications, but in private homes with scale and rust Commercial and industrial applications, Dut III private Holines with scale and Host problems. I installed a CWT system to protect the hydraulic heating system, which

CWT has been a great cost saving unit initiative that will protect your piping system from ongoing scale and rust problems.

Your Phillip Best Plumbing Team







Within three months of installing the CWT water treatment system the iron residual and sludge disappeared. I was staggered by the results. The pipe was completely clear and there were no signs of the rust and scale at all. A reliable and clean sprinkler system is very important for us to maintain a healthy garden. The CWT system has saved me an enormous amount of time and money and I'm no longer cleaning sprinkler heads or replacing the solenoids in the reticulation system.

Lance Butcher, Gelorup



Our first installation in Spokane schools was in Shaw Middle School - a 50 years old building and with rusty and dirty looking water. The cooling tower was full of scale when we started and after few weeks, scale started to fall of in big junks and it cleaned out all the scale. Now the water is always clean and the janitor does not have to flush the piping anymore. **Spokane Public**

Schools, Washington - USA

We are a facility management company responsible for the maintenance and repairs in medical institutions. Some months ago we have installed the Vulcan S250 in one of the hospital. We can identify a considerable benefit. For example, there are almost no scale deposits on the 2,500 shower heads to be seen any more.

This saves manpower and costs of the exchange of sanitary equipment.

Gegenbauer Health Care Service Hospital Management





Scale Problems

- 1. Scale problems in the pipelines and the induction hardening
- 2. There are 9 secondary small pipes, they had to be cleaned manually every 2-3 months.

Vulcan Effect

before the Vulcan was fitted on source pipe.

Examination of secondary piping:

1. Since Vulcan was installed, the Hyundai Engineering Team has stopped the regular manual cleaning process.

Observation: the flow rate with Vulcan is now even higher than immediately after previous manual cleaning had been done.

Scale was not manually removed 2. With Vulcan for 6 months, the secondary pipes were opened: scale that had been left in piping had disappeared and all 9 secondary pipes had become clean.

Observation: Biofilms in the cooling tower had disappeared since the Vulcan unit was installed.



Vulcan S25 was installed around 50 meter before the induction hardening machine.

SWAROVSKI

After 6 months with Vulcan, the chemicals have been greatly reduced more than 80% for the cooling towers.

Beihai Thermal Power Plant A New Heat Pump Station



3 x Vulcan X-Pro 1 1 x Vulcan X-Pro 2

X-Pro 1 for low temperature water network (circulating water system) DN600, water flow 2600 m³/h, installed on the





Vulcan X-Pro series were installed in the newly built heat pump station to protect the heat pump system and prevent the scale from reducing the heat exchange efficiency.

X-Pro 1 for heating network (circulating cooling water system)

DN700, water flow 2949 m³/h, installed on the water inlet pipe of the heat pump.







9 secondary small pipes with water meters. These meters were installed to make sure a stable flow rate. If the flow rate goes down, it would cause a problem of the induction hardening machine. Therefore, the pipes had to be cleaned manually every 2-3 months.



First inspection: Inside of a secondary small pipe, before Vulcan S25 was installed.





DN700, water flow 2949 m³/h, installed on the water inlet pipe of the heat pump.



X-Pro 2 for condenser (circulating cooling water system)

DN1000, water flow 6700 m³/h, installed on the water inlet pipe of the heat pump.







mondi Packaging

Now the pipes and production equipment require much less cleaning.

Lhasa 21 Inn

Installation Purpose

A 6-ton tubular solar water heating system was installed. After 1 year without any water treatment, due to the serious scaling problems, manual descaling and system maintenance had been made for 3 times. Even solar glass tubes, headers, valves, pumps, etc. must be replaced, the hotel had a large loss.





The scale of the shower heads has been significantly reduced.



The scale on the float valve in the hot water tank has been softened, it can easily be tapped off.





A large amount of scale was drained out from the hot water tank. Also, the heat transfer efficiency of the solar system has been significantly improved, the performance almost has stayed the same just like the beginning of installing Vulcan.



Coca Cola

After Vulcan installation:

- 1. Two weeks after Vulcan installed, lots of scale deposits had disappeared in the pipe.
- 2. 48 hours after Vulcan was installed, the filter still stays clean.
- 3. Less maintenance.



The Coca-Cola factory in Morocco.



The pipe was full of scale.



Scale had been softer and fallen out.



The filter was quickly stuck by scale, and it had to be changed every 48



Still stays clean.



FAQs - Frequently Asked Questions

How do I choose the right model size? Please check the pipe diameter in the area where you want to install Vulcan. Then choose the unit that is designed for this size.

Do copper or synthetic pipes need a scale protection device at all? Yes. Copper and plastic pipes are prone to calcifications, too. The smoother a surface is the longer it can resist the process of calcification, but once a first layer of scale has built up, the incrustation process proceeds just as fast as on any other surface.

Up to which degree of water hardness can Vulcan be applied? Vulcan operates within a high performance frequency range. It can thus be successfully applied even on water with a particularly high degree of hardness.

Does the Vulcan treatment have a softening effect on the water? As the water treated by Vulcan does not lose any minerals, such as calcium and magnesium, the composition of the water remains unaltered. It feels noticeably softer, though. You are sure to feel this effect when showering or washing your hair. The treatment does not change the measured water hardness, but modifies the shape of its components.

How long does it take Vulcan to sanitize the pipes? Vulcan reduces scale and rust slowly without negatively affecting the pipes. The cleaning process takes about as long as it took the incrustations to develop.



Which pipe materials are the devices suitable for? Vulcan is suitable for all pipe materials: iron, copper, plastic, stainless steel, PVC, compound pipes, PE-X, etc.

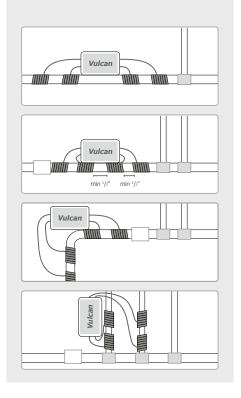
Which voltage range is the electronic plug-in power supply unit suitable for? All Vulcan power supply units are suitable for voltage ranges between 87 Volt – 260 Volt and 50 Hz – 60 Hz. They operate on 36 VDC.

What are the power costs of Vulcan per year? Vulcan is completely maintenance-free. The cost of electric energy per year amounts to approx. USD 3 - 7 ($2-6 \in$).

Installation Examples

- 1. For optimal water treatment Vulcan is best installed near the water meter or at the main water supply.
- 2. The impulse band windings can be placed on the left side, on the right side or underneath the electronic device. Leave a safe distance of at least ½" (1 cm) between the bands.
- Vulcan can be installed vertically, horizontally or at any other angle. If there is no space available on the pipe the electronic block can also be wall-mounted.
- 4. In case of limited space the windings can be placed partly on the main pipe and partly on the distributor pipe.

All these different installations are possible because the treatment impulses extend over several meters to either side of the pipes.



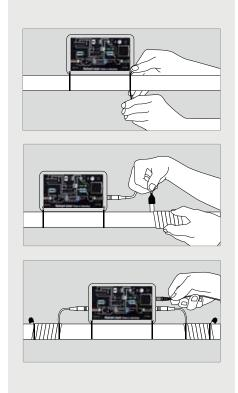
Installation Notes


- 1. Protect the electronic unit and the power supply against direct water. Only specific Vulcan units (produced on demand) can run under water.
- 2. Use the provided electronic switching adaptor only.
- 3. Do not cut the impulse bands nor the 36 V power cord of the power supply unit.
- 4. Do not remove the end caps or the impulse band insulation.
- 5. The operating temperature of Vulcan ranges from -13°F to 122°F (-25°C to +50°C).
- 6. Clean the device with water only.
- 7. Temperature peaks on heating element surfaces should not exceed ~203°F (~95°C).

Installation Instructions — Residential Line

- Put the two cable ties through the fixing holes at the bottom of the electronic device. Now place the device onto the pipe. Use the cable ties to latch the device to the pipe.
- Connect one of the impulse bands to the device and use another cable tie to latch it to the pipe.
- Wind the impulse bands around the pipe producing a coil. Make sure you wind the band tightly to the pipe and place the windings close to each other.

- Latch the end of the impulse band to the pipe using another cable tie. Now repeat the procedure with the second impulse band.
- First plug the connector into the upper right injack of the device and then connect the power supply unit with an electrical outlet.
- The red pilot lights will illuminate as soon as the device starts to operate. Vulcan works from now on maintenance-free.

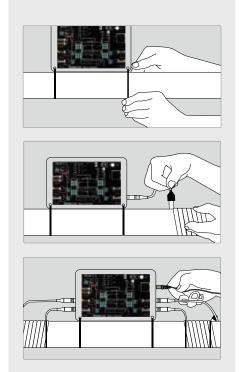




Installation Instructions — **Commercial and Industrial Line**

- 1. Put the two cable ties through the fixing holes at the bottom of the electronic device. Now place the device onto the pipe. Use the cable ties to latch the device to the pipe.
- 2. Plug one of the impulse bands into the bottom impulse band in-jack and latch it to the pipe using another cable tie.
- 3. Wind the impulse band around the pipe producing a coil. Make sure you wind the band tightly to the pipe and place the windings close to each other.
- 4. Latch the end of the band to the pipe using another cable tie. Now plug another on the opposite side and repeat the procedure.

- 5. Plug another impulse band into the next impulse band in-jack and, according to the device type, repeat steps 2 - 4 until all impulse bands are in use. All impulse bands must be wound tightly around the pipe and fastened with cable ties.
- 6. First plug the connector into the upper right injack of the device and then connect the power supply unit with electrical outlet.
- 7. Programming: Set the programm by touching the twin metal sensors on the left side simultaneously.



Installation Instructions — X-Pro Line


- 1. Put the **cable ties** through the fixing holes at the bottom of the electronic device. Now place the device onto the pipe. Use the cable ties to fix the device to the pipe.
- Plug now impulse band A into the bottom impulse band in-jack A and latch it to the pipe with the fixing tape.
- Wind the impulse band around the pipe producing a coil. Make sure you wind the band tightly to the pipe and place the windings close to each other.
- 4. Latch the end of the band to the pipe with the fixing tape.

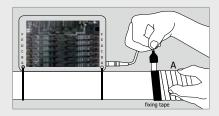
4.2. Only for Vulcan X-Pro 2

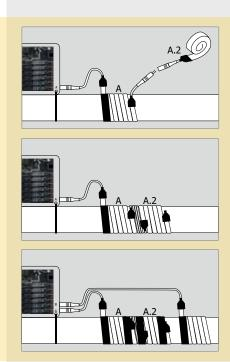
Connect the end plug of **impulse band A** with the plug of **impulse band A.2** and wind this impulse band A.2 directly next to the impulse band A and fix it with the fixing tape.

- 5. Plug the other **impulse band A** into the in-jack on the opposite side and repeat the procedure 2. to 4.
- 6. Plug **impulse band B** into the next impulse band in-jack B and repeat step 2 5 until all impulse bands are in use. All impulse bands must be wound tightly around the pipe and fixed with the fixing tape.
- First plug the connector into the upper right in-jack of the device and then connect the power supply unit with an electrical outlet.
- 8. Programming: Set the programm by touching the twin metal sensors on the left side simultaneously.











Excerpt from Our Client List

Alcatel Mobile

Bayer-Leverkusen Soccer Club

Beutelsbacher Juice Factory

Block House Restaurant

Coca-Cola Beverage

Daimler Chrysler Cars

Dynamit Nobel Chemical Industry

Eberswalder Sausage Factory

Freixenet Sparkling Wine

Gegenbauer Facility Service

General Cement Organization

Grand Hotel Europe

Haecker Gelatin Production

Hartwall Ice Hockey Arena

Hitachi Manufacturing Plant

Holstein Therme Spa

Hyatt Hotel

Heineken Beer

Hilton Hotels and Resorts

Hyundai Motor

Ibis Hotels

Ice Land Stadium

InterContinental Hotels & Resorts

McDonald's Restaurant

Koelnmesse Exhibition Center

MAN Trucks

Mercure Hotel

Meridien Hotel N'Fis

MeridianSpa

Mövenpick Restaurants

Nestlé Ice Cream

Opel Cars

Paris Country Golf Club

Pilbara Commercial Laundry

Rhein Chemistry

Riverview Hospital

Seaman's Church in L.A.

SHELL Gas Station

Spokane Public Schools

Staedtler Fine Writing Production

Starbucks Coffee

St. Joseph Hospital

Südmilch Dairy Farming

SWAROVSKI Crystal

TA Truck Stop

Tim Hortons Restaurant

University of Munich

VARIOPLAST Plastic Moulding

Viessmann Heating Systems

Volkswagen (VW) Cars

White Castle Restaurant

And many more ...

















































Water as it should be

Wolcon Models and Sizes





	Residential Line		Commercial Line				
	Vulcan 3000	Vulcan 5000	Vulcan S10	Vulcan S25	Vulcan S50	Vulcan S100	
Max. pipe Ø	1½" (~ 38 mm)	2" (~ 50 mm)	3" (~ 76 mm)	4" (~ 100 mm)	5" (~ 125 mm)	6" (~ 150 mm)	
Max. capacity	3000 l/h (13 gpm)	8000 l/h (35 gpm)	15 m³/h (65 gpm)	30 m³/h (130 gpm)	70 m³/h (300 gpm)	120 m³/h (530 gpm)	
Voltage	36 Volt	36 Volt	36 Volt	36 Volt	36 Volt	36 Volt	
Wattage	2.0 Watt	2.0 Watt	2.25 Watt	2.25 Watt	2.25 Watt	2.5 Watt	
Impulse bands	2 x 1 m (~ 2 x 39")	2 x 2 m (~ 2 x 79")	2 x 3 m (~ 2 x 118")	4 x 3 m (~ 4 x 118")	4 x 4 m (~ 4 x 13' 2")	6 x 4 m (~ 6 x 13' 2")	
Band width	10 mm (~ 0.4")	10 mm (~ 0.4")	20 mm (~ 0.8")	20 mm (~ 0.8")	20 mm (~ 0.8")	20 mm (~ 0.8")	
Dimensions (mm)	125/80/30 (4.9/3.1/1.2")	150/90/30 (5.9/3.5/1.2")	190/120/40 (7.5/4.7/1.6")	200/130/40 (7.9/5.1/1.6")	200/130/40 (7.9/5.1/1.6")	230/150/40 (9.1/5.9/1.6")	
Frequency range	3-32 kHz	3-32 kHz	3-32 kHz	3-32 kHz	3-32 kHz	3-32 kHz	
Required space	~ 250 mm (~ 10")	~ 350 mm (~ 14")	~ 500 mm (~ 20")	~ 800 mm (~ 32")	~ 900 mm (~ 35")	~ 1200 mm (~ 47")	
Programs	1	1	3	5	5	10	

Models and Sizes





	Industrial Line				X-Pro Line	
	Vulcan S150	Vulcan S250	Vulcan S350	Vulcan S500	Vulcan X-Pro 1	Vulcan X-Pro 2
Max. pipe Ø	8" (~ 200 mm)	10" (~ 250 mm)	14" (~ 350 mm)	20" (~ 500 mm)	30" (~ 750 mm)	40" (~ 1000 mm)
Max. capacity	180 m³/h (790 gpm)	350 m³/h (1540 gpm)	500 m³/h (2200 gpm)	800 m³/h (3520 gpm)	unlimited capacity	unlimited capacity
Voltage	36 Volt	36 Volt	36 Volt	36 Volt	36 Volt	36 Volt
Wattage	2.5 Watt	2.75 Watt	2.75 Watt	3.25 Watt	3.75 Watt	3.75 Watt
Impulse bands	6 x 8 m (~ 6 x 26' 3")	8 x 10 m (~ 8 x 32' 9")	8 x 20 m (~ 8 x 65' 7")	10 x 30 m (~ 10 x 98' 5")	12 x 25 m (~ 12 x 82')	12 x 50 m (~ 12 x 164')
Band width	20 mm (~ 0.8")	20 mm (~ 0.8")	20 mm (~ 0.8")	20 mm (~ 0.8")	40 mm (~ 1.6")	40 mm (~ 1.6")
Dimensions (mm)	230/150/40 (9.1/5.9/1.6")	280/200/50 (11.0/7.9/2.0")	280/200/50 (11.0/7.9/2.0")	310/220/50 (12.2/8.7/2.0")	340/240/50 (13.4/9.4/2.0")	340/240/50 (13.4/9.4/2.0")
Frequency range	3-32 kHz	3-32 kHz	3-32 kHz	3-32 kHz	3-32 kHz	3-32 kHz
Required space	~ 1800 mm (~ 71")	~ 2500 mm (~ 99")	~ 3400 mm (~ 11' 2")	~ 4500 mm (~ 14' 9")	~ 5600 mm (~ 18' 5")	~ 8200 mm (~ 26' 11")
Programs	10	10	10	10	10	10

